AUTOMATIC PROTECTION RELAY













Introduction

Automatic relay protection is a device used in power systems to automatically detect and respond abnormal conditions such as overcurrent, overvoltage, ground faults, etc. Alarms to protect electrical systems and equipment from potential hazards and ensure safe operation of electrical systems.

Blue Jay's power distribution safety-related products include Arc flash protection relays, Motor protection relays, WSK series , DH series switchgear temperature and humidity control equipment, etc. Products have miniature intelligence, high integration, high sensitivity and high precision, and has higher anti-electromagnetic interference performance and higher IP protection level. It is suitable for various monitoring sites to ensure electricity safety.

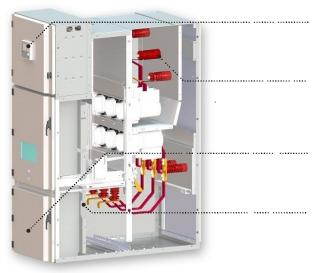


Main Features

- · Automatic control, high reliability.
- · Ability to record and analyze failure events.
- · Modular design, convenient and quick installation and maintenance.
- Quick response: detect and cut off the faulty circuit in time to effectively prevent accidents.
- High-precision measurement and judgment ability, accurately judge the type and location of the fault.
- Versatility: such as overload protection, short circuit protection, ground fault protection, etc.
- · 24 hours real-time monitoring, RS485 remote control.

Application

- · Industrial automation system.
- · Large municipal engineering project.
- · UPS system, battery system.
- Real-time monitoring and alarm of power system.
- · Substations, power plants, transmission lines, distribution lines.
- · Protects motors from overloads, short circuits and motor failures.



Integrated CB control panel

- · CB switch status indicate
- CB switching operation
- Integrate PMD and other functions

Thermal Monitoring (SCM-W3000)

- Surface touch or infrared sensor
- Cable terminations
- · CB contact fingers
- Busbar joints

Partial Discharge Monitoring (SCM-PD3000)

- TV and ultrasonic sensor
- PD detection
- PD localization

Arc Flash Protective (AFR)

- High precision fiber probe
- Arc detection
- Arc localization
- · Fault protection



ELR SERIES EARTH LEAKEGE RELAY

■ FEEDER PROTECTION AND CONTROL







Introduction

The ELR Earth Leakage Relay enhances electrical safety by continuously monitoring leakage current with advanced residual current transformer. When leakage current exceeds the preset threshold, it instantly triggers an alarm for early fault detection.

Featuring an alarm hold function, it retains the alarm signal until reset, simplifying fault diagnosis. Ideal for preventing equipment damage, reducing downtime, and ensuring personnel safety, the ELR Series provides reliable and efficient protection for your power system.

Application

- · Smart grid system;
- · Medium and low voltage systems;
- · Commercial and residential buildings;
- · Utilities and power distribution systems;
- · Motor control panels and switchboards;
- DC system leakage current measurement;
- Industrial control system (PLC, SCADA, DCS).

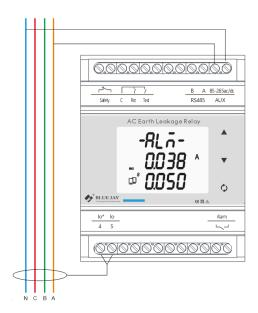
Ordering Information

Model	Description
ELR-4MA	 Use for AC measurement, type A Compatible with Residual current transformer Adjustable alarm threshold 30mA-5A
ELR-4MD	 Use for DC measurement Compatible with Hall effect current transformer Adjustable alarm threshold 1-30mA / 5-100mA

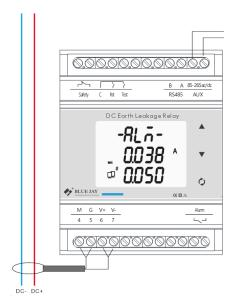
Main Features

- · Digital measured value display via LCD display;
- · Current transformer connection monitoring;
- · Internal/external test/reset button;
- · One separate alarm output relays;
- Adjustable trip levels and time delay;
- Standard 35mm din rail mounting;

Wiring Method



ELR-4MA



ELR-4MD



Technical Characteristics

Parameter	ELR-4MA	ELR-4MD	
Auxiliary power supply	85-265Vac/dc		
Power consumption	≤4VA		
Frequency	50/60Hz, Accuracy ±0.01Hz		
Leakage current alarm threshold	30mA-5A, can be set	1-30mA / 5-100mA, can be set	
Time delay	50ms-10sec, can set as need.		
Communication	RS-485 MODBUS-RTU		
Display	LCD with backlit		
Withstand voltage	2.5KV 1min		
Insulation	Input, output, power supply to shell >5M Ω		
Storage environment	-40~70°C		
Working environment	-25~55°C Altitude ≤2500m,0~95%RH, non-condensing, non-corrosive gas		

